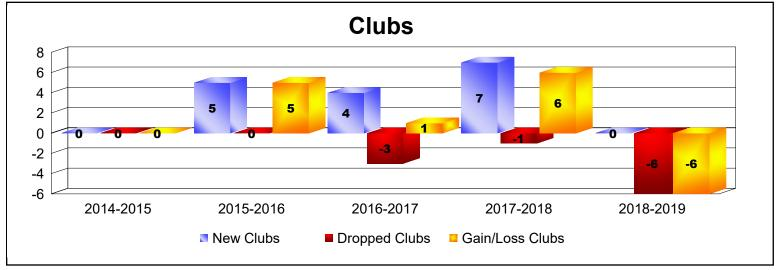
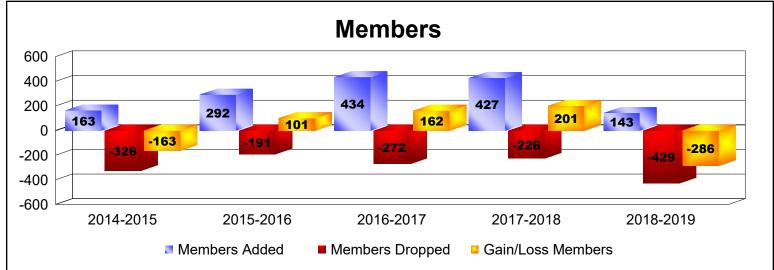
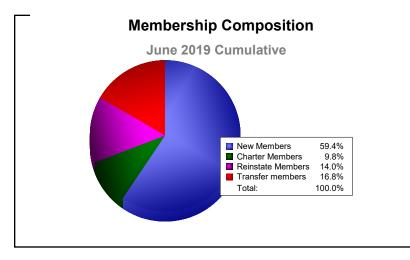
District 310 D

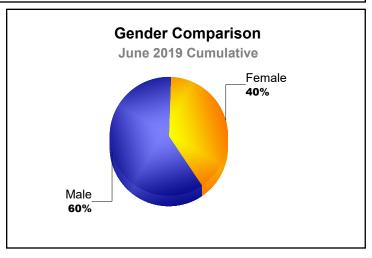
As of June 2019 Cumulative

| Year | New Clubs | Dropped Clubs | Gain/ Loss Clubs | New Members | Charter Members | Reinstate Members | Transfer Members | Total Member Added | Total Members Dropped | Gain/ Loss Members |
|-----------|--------------|------------------|------------------------|----------------|--------------------|----------------------|---------------------|--------------------------|-----------------------------|--------------------------|
| 2014-2015 | 0 | 0 | 0 | 146 | 4 | 10 | 3 | 163 | -326 | -163 |
| 2015-2016 | 5 | 0 | 5 | 151 | 120 | 16 | 5 | 292 | -191 | 101 |
| 2016-2017 | 4 | -3 | 1 | 307 | 109 | 4 | 14 | 434 | -272 | 162 |
| 2017-2018 | 7 | -1 | 6 | 210 | 208 | 2 | 7 | 427 | -226 | 201 |
| 2018-2019 | 0 | -6 | -6 | 85 | 14 | 20 | 24 | 143 | -429 | -286 |
| Average | 3 | -2 | 1 | 180 | 91 | 10 | 11 | 292 | -289 | 3 |









MBR0065 Page 1 of 1 10/23/2019 1:29:18PM